## TACT Switch™ 12mm Square Long Stem (Snap-in Type)

**SKHK** Series



### Long stem type with height of 12mm for a stable operational feel.

Detector

Push

Slide

**Rotary** 

**Encoders** 

Power

Dual-in-line Package Type

TACT Switch™

Custom-**Products** 

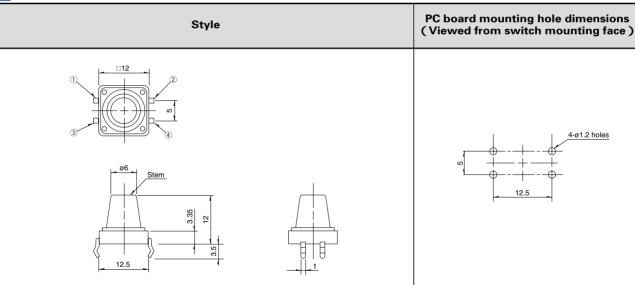
Sharp Feeling Soft Feeling Snap-in Type Surface Mount Type Radial Type

|--|--|

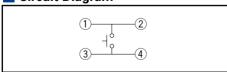
#### Product Line

Product No.	Operating force	Operating direction	Travel (mm)	Rating (max.)	Rating (min.)	Operating life (5mA 5V DC)	Initial contact resistance	Stem color	Minimum order unit( pcs. )	
SKHKAAA010	1.27N	Vertical	0.3	50mA 12V DC	10 <i>μ</i> A 1V DC	500,000cycles	100m max.	Light gray	1,000	

#### Dimensions Unit:mm



#### Circuit Diagram



Please use 1.6mm thick PC boards.

Detector

Push

Slide

**Rotary** 

**Encoders** 

Power Dual-in-line Package Type TACT Switch™ Custom-**Products** 

## ist of Varieties

#### Sharp Feeling Type

Sharp reeling Type														
	Series		SKQU	SKQB	SKQE	SKHC	SKHK	SKRW	SKRM	SKQR	SKRB	SKRR	SKQG	
	Photo		•					0					<b></b>	
	Туре					Snap–in			Surface mount					
	Features			Water-proof Horizontal type	Long Long Life Stem			Low-profile				Low-profile and long life	Low-profile	
Oper	Ver	tical												
ating tion	Operation Horizontal													
	Dimensions (mm)		10	11.5	12			3.7	4.5	4.8		7.5	5.2	
			10	11.9		12		3.7	4.5	4.0		7	3.2	
		Н	7.1	11.3	4.3		12	0.35	0.4	0.5	0.55	0.6	0.8	
fc	1N Operation force coverage 5N		See the relevant pages for respective product descriptions	•	<b>‡</b>	1	•	1	1	<b>1</b>	$\uparrow$	<b>‡</b>	$\bigcap$	
Gro	Ground terminal													
Operating temperature range			−30 to +85											
Electrical performance	Insulation resistance 100M min. 100V DC													
Woltage proof					250V AC for 1min. SKRW/RM/RB/RR : 100V AC for 1min.									
Dura	Vibra	ation	10 to 55 to 10Hz/min., the amplitude is 1.5mm for all the frequencies, in the 3 direction of X, Y and Z for 2hours respectively											

Type Surface **Mount Type** 

Sharp Feeling Soft Feeling Snap-in

Radial Type

W: Width. The most outer dimension excluding terminal portion.
D: Depth. The most outer dimension excluding terminal portion.

274

275

276

273

H: Height. The minimum dimension if there are variances.

TACT Switch™ Soldering Conditions .......306

270

Shall be in accordance with individual specifications.

 $60 \pm 2$  , 90 to 95%RH for 96h

271

for 96h

for 96h

272

-30 ± 2

 $80 \pm 2$ 

Product Line of Knob for TACT Switch™.....

#### Note

**Environmental** performance

Lifetime

Cold

**Dry heat** 

Damp heat

Page

The automotive operating temperature range to be individually discussed upon request.

267

268

265

482

**Detector** 

Push

Slide

**Rotary** 

**Encoders** 

Power

Dual-in-line Package Type

TACT Switch<sup>11</sup>

Custom-

**Products** 

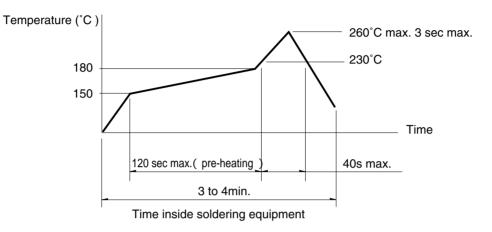
Snap-in Type Surface Mount Type Radial Type

## **Soldering Conditions**

#### Condition for Reflow

Available for Surface Mount Type.

- 1. Heating method: Double heating method with infrared heater.
- 2. Temperature measurement: Thermocouple 0.1 to 0.2 CA( K )or CC( T )at solder joints( copper foil surface ). A heat resistive tape should be used to fix thermocouple.
- 3. Temperature profile



#### Note

- 1. The above temperature shall be measured on the mounting surface of a PC board. There are cases where the PC board's temperature greatly differs from that of the switch, depending on the material, size, thickness of PC boards and others. The above-stated conditions shall also apply to switch surface temperatures.
- 2. Soldering conditions differ depending on reflow soldering machines. Prior verification of soldering condition is highly recommended.

# Sharp Feeling Conditions for Auto-dip Available for Snap-in Type and Radial Type (Except SKHJ, SKHL, SKQJ, SKQK, SKEG series)

Items	Condition					
Flux built-up	Mounting surface should not be exposed to fluk					
Preheating temperature	Ambient temperature of the soldered surface of PC board. 100 max.					
Preheating time	60s max.					
Soldering temperature	260 max.					
Duration of immersion	5s max.					
Number of soldering	2times max.					

### Manual Soldering (Except SKRT Series)

Items	Condition				
Soldering temperature	350 max.				
Duration of soldering	3s max.				
Capacity of soldering iron	60W max.				

#### Notes

- 1. Consult with us for availability of TACT Switch™ washing.
- 2. Prevent flux penetration from the top side of the TACT  $\widetilde{Switch}^{TM}$ .
- 3. Switch terminals and a PC board should not be coated with flux prior to soldering.
- 4. The second soldering should be done after the switch is stable with normal temperature.
- 5. Use the flux with a specific gravity of min 0.81. (EC-19S-8 by TAMURA Corporation, or equivalents.)